ASSESS IST GRAde SKILLS IN THE BEGINNING OF THE YEAR!

*Or even longer:)

Create a FIRST WEEK OF SCHOOL booklet and use some later too!

The following skills are included in this pack:

- ·Color Words
- ·Handwriting (letters and numbers)
- ·Number Sense 0-20
- Least to Greatest & Greatest to Least (numbers)
- ·Writing Numbers to 100/120
- ·Counting by 5s & lOs
- Letter Knowledge (uppercase and lowercase)
- ·Sound Knowledge
- ·40 Kindergarten Sight Words
- ·2D Shapes
- ·Beginning, Middle, and Ending Sounds

- ·CVC Words
- Short and Long Vowels
- ·Coins
- Number Lines to 100
- ·Name Writing
- ·Simple Addition
- ·Simple Subtraction
- ·Social Problem Solving
- ·Rhyming
- ·Reading Fluency
- ·Reading Comprehension

TABLE OF CONTENTS

| // | / | |
|-------------|---|---|
| Pages | TABLE OF CON | ITENTS Hes or check when printed or assessed. |
| 5-8 | BOY Assessment Data Sheets | |
| 9-10 | Covers | |
| 11-14 | Drawings: Self-Portrait, My Teacher, My Family, My Class | |
| 15 | Color Words | |
| 16-17 | Tracing Numbers | |
| 18-20 | Number Sense 0-20 Writing Numbers I-20 | |
| 21 | Least to Greatest Greatest to Least | |
| 22-27 | Tracing Letters | |
| 28 | UPPERCASE Letter Knowledge | |
| 29 | LOWERCASE Letter Knowledge | |
| 30-31 | Illustrations: Something Fun Best Part of lst Grade | |
| 32 | 2D Shapes | |
| 33-35 | Matching UPPERCASE to lowercase Letters | |
| 36-37 | CVC WORDS (2 Levels) Beginning, Middle, and End Sounds | |
| 38 | Long or Short Vowels | |
| 39-40 | Coins (2 Levels) | |
| 41 | Number Lines to 100 | |
| 42 | Name Writing | |
| 43 | Writing Numbers by IOs & 5s | |
| 44 | Writing Numbers to 100 | |
| 45 | Writing Numbers to I20 | |
| 46 | Addition to IO | |
| 47 | Subtraction to IO | |

TABLE OF CONTENTS

| Pages | Activities | Notes or check when printed or assessed. |
|-------|---------------------------|--|
| 48 | Social Problem Solving | |
| 49 | Letter Sounds | |
| 50 | Rhyming | |
| 51 | Fluency and Comprehension | |
| 52 | Sight Words | |
| 53-55 | Answer Keys | |

TIPS

- -Print a MASTER COPY and create a booklet based on the skills you want to observe or test first. Save the rest of the pages to create another booklet later or use the additional pages individually.
- -Decide which pages you want to have students complete as a whole group, individually, or in small group. I usually have my students complete the pages I would like to know more information about during our small group time. For example: the Problem Solving page, Reading and Comprehending page, Vowel Sounds, etc.

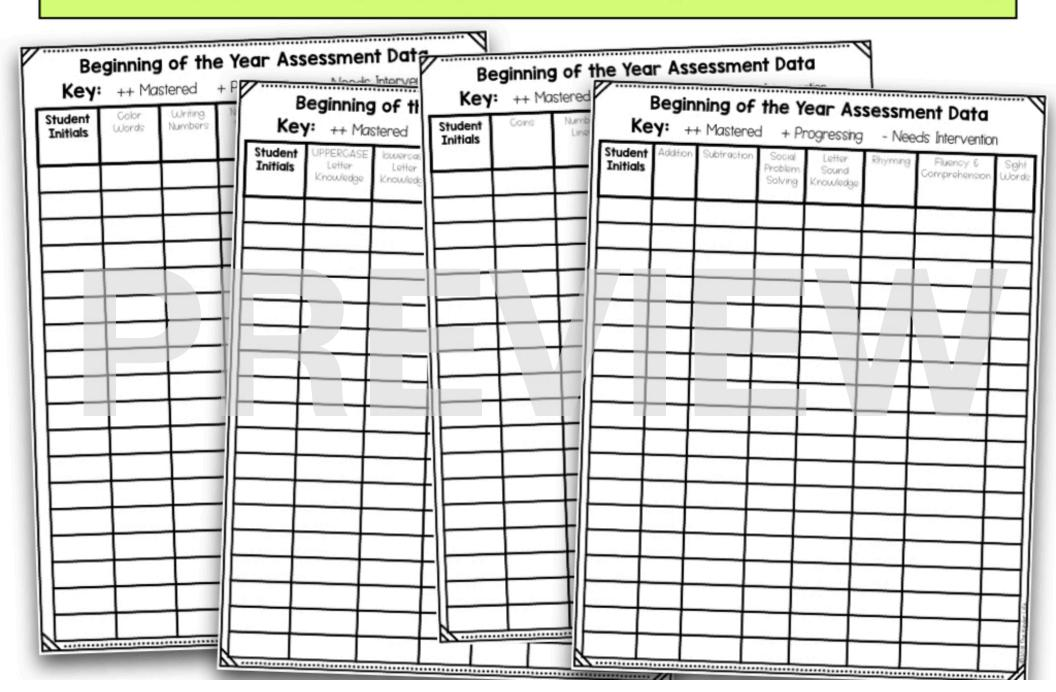
THE FOLLOWING PAGES ARE TESTING PAGES and CANNOT BE COMPLETED BY STUDENTS WITHOUT TEACHER INSTRUCTION: 28, 29, 49, & 52.

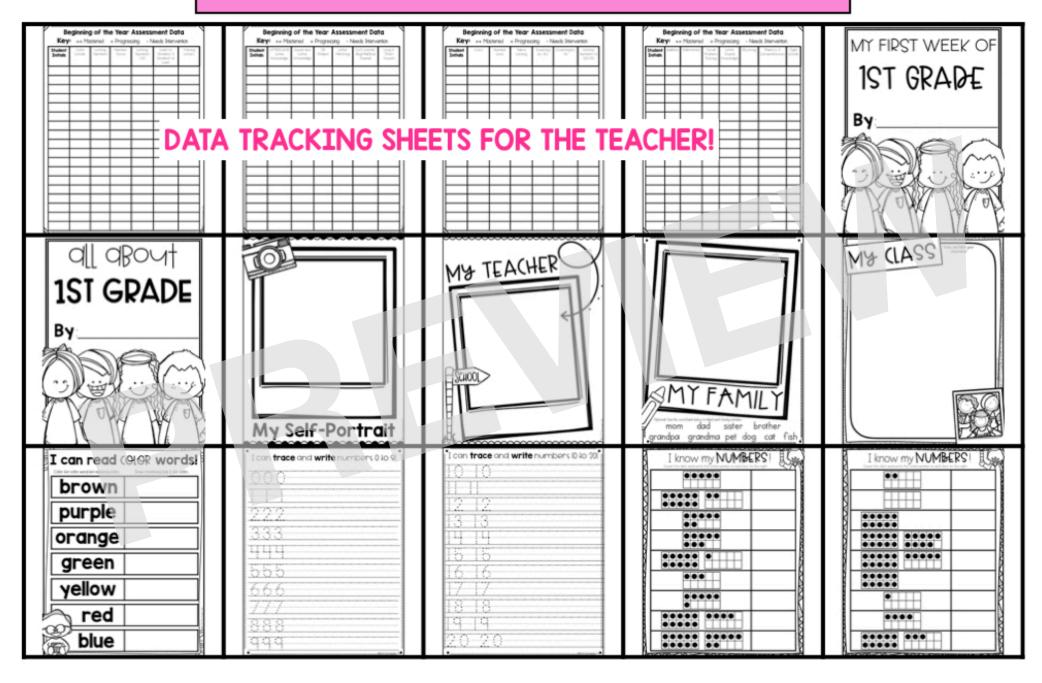
This means you will give students a verbal cue (letter name or sound) and students will color the letter matching that letter name or letter sound certain colors. I always complete these pages as a small group. Use the **ANSWER KEYS** to conduct these tests. For example, when completing the letter sound test on page **49**, use the answer key on page **54**. Start with one color at a time by saying. "Grab a yellow crayor/marker. Color the letter that makes the /b/ sound. Color the letter that makes the /s/ sound...."


*Assess the sight word page (52) individually by asking the student to read each word


QOIS The Kinder Life

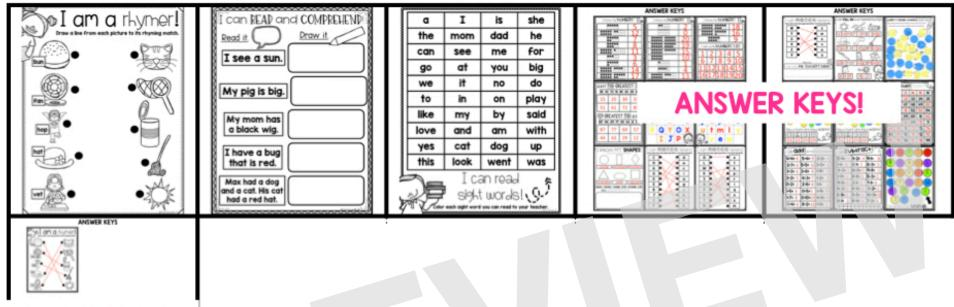
DATA TRACKING SHEETS











ANSWER KEYS!